



Apex Foot Health Industries was founded upon one mission: to be the industry leader in designing and manufacturing the highest quality footwear and to extend patient outcomes and improve lives.

For more than 50 years, our meticulous fabrication process has only improved, leading every footwear style to share the same strand of DNA, which must include the following characteristics:

# Superior Quality, Construction, Adjustability, Fit, Functionality and Protection

Our footwear must meet the gold-standards that continue to make Apex the trusted brand of choice for you and your patients, over generations.

With trust comes responsibility and a steadfast dedication to explore and invest in the latest research, development, design features, materials, construction and manufacturing technologies.

Improving quality and consistency is only possible with the feedback from our loyal customers. It is these partnerships that help us strengthen the DNA of our products through a mutual endeavor to provide better quality care, comfort and relief for more people.

Thank you for being a valued customer and for helping Apex continue to fulfill our mission.

# **Table of Contents**

Women's Footwear	4
Women's Active	5
Women's Active Biomechanical	7
Women's Casual & Dress	8
Women's Casual / Dress Biomechanical	11
Women's Stretch	13
Women's & Men's Balance	15
Men's Footwear	16
Men's Active	17
Men's Active Biomechanical	18
Men's Casual & Dress	21

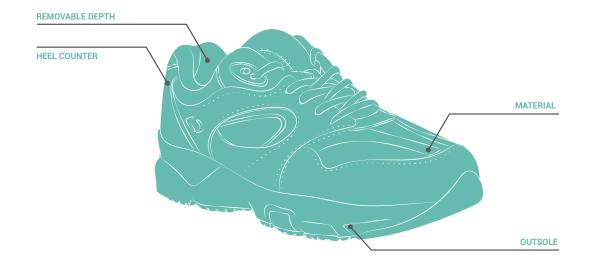
WC113 D0013	20
Men's Casual / Dress Biomechanical	24
Men's Stretch	25
Apex Custom Orthotics	26
Fitting, Fabricating & Evaluating	28
Night Splints	29
Fitting Tower & Merchandising Displays	30
Jēba Compression Hosiery & Socks	32
Copper Cloud Socks	34
Prefabricated Orthotics	35



# **Apex Footwear Collections Guide**

Please look for icons to identify shoe features, styles and lasts.

	A-Last	V-Last	X X-Last	Ar Ariya	Ba Balance	B Biomechanical	Conform	Lexington	P Petals	S Stretchable
REMOVABLE DEPTH										
5/16" removable depth	✓	<b>√</b>	<b>√</b>	✓	<b>√</b>				<b>√</b>	
1/2" removable depth						✓	✓			✓
1/4" removable depth								✓		
OUTSOLE										
Rubber outsole for traction & stability	✓	✓	<b>√</b>							
SATRA tested slip-resistant rubber outsole					<b>√</b>				<b>√</b>	
Polyurethane midsole/outsole unit for stability & durability				✓		✓	<b>√</b>	<b>√</b>		✓
MATERIAL										
Moisture-wicking polyester, antimicrobial mesh lining	✓	<b>√</b>	✓	✓	✓	✓		✓	✓	
Breathable, open air mesh and leather upper	✓	<b>✓</b>	<b>√</b>							
Full-grain leather upper			<b>√</b>	✓		<b>√</b>	<b>√</b>	<b>√</b>	<b>√</b>	
Plastazote™ lined with removable conform orthotic							<b>√</b>			
HEEL COUNTER										
Firm heel counter for optimal rearfoot control	<b>√</b>	<b>√</b>	<b>√</b>	✓		<b>√</b>	<b>√</b>	<b>√</b>	<b>√</b>	
Firm, adjustable heel counter with hook and loop strap closure (AFO compatable)			<b>√</b>		<b>√</b>					
Heat moldable heel counter for custom fit	✓	✓	<b>√</b>							
ADDITIONAL FEATURES										
High, wide toe box	✓	✓	✓	✓		✓	✓			
Soft padded collars	✓	✓	<b>√</b>	✓	✓	✓	✓	✓	<b>√</b>	✓



Apex Active footwear is designed to prevent injuries and provide quick, comfortable relief from pain and discomfort to help your patients lead a healthy and active lifestyle.

# **Padded Collar & Tongue**

Provides cushioned comfort and prevents heel slippage



# Customization

The added EVA insole allows you to easily customize the comfort and fit of the shoe by trimming the insole at the areas of pressure. The insole may also be fully removed for additional depth.

# **Molded External Heel Counter**

For supported rearfoot control

# **Triple Density Sculpted** Midsole

Designed to preserve balance between your body and ground forces

# Women's

Apex Women's active footwear styles are constructed to offer midfoot and rearfoot stability, pressure relief to the calcaneus, and shock attenuation for the foot and musculoskeletal system. The multiple removable layers, soft linings and wide last design offer protection, fitting flexibility, and the accommodation of orthotics and shoe modifications. Often recommended for people with diabetes, arthritis or anyone seeking shoes for maximum comfort.

# X-LAST

# Superior motion control

- 5/16" removable depth in two layers for fitting flexibility
- Firm heel counter for optimal rear foot control
- High, wide toe box
- Moisture-wicking polyester, antimicrobial mesh lining
- · Multi-density midsole with reinforced shank for torsional rigidity
- · Rubber outsole for traction & stability
- · Breathable, open air mesh and leather upper
- · Soft padded collars

# Boss Runner 🛭



# X521W

Color. Periwinkle Sizes: 4.5-11, 12, 13 Widths: M, W, XW Depth: 5/16"

Color: Silver/Sea Blue Sizes: 4.5-11, 12, 13 Widths: M, W, XW Depth: 5/16"

# Lace Walker



# X801W

Color: Black Sizes: 4.5-11, 12, 13 Widths: M. W. XW Depth: 5/16"

# X821W

Color: White/Grey Sizes: 4.5-11, 12, 13 Widths: M. W. XW Depth: 5/16"

# X826W

Color: White Sizes: 4.5-11, 12, 13 Widths: M. W. XW Depth: 5/16"

# X532W\*

Color: Periwinkle Sizes: 4.5-11, 12, 13 Widths: M, W, XW Depth: 5/16"

4 | Apex Foot Health & Wellness

**Biomechanical Footbed** 

Contoured EVA insole provides support,

cushioning and

shock absorption

# **V-LAST**

# Added traction & stability V

- 5/16" removable depth in two layers for fitting flexibility
- Firm heel counter for optimal rear foot control
- High, wide toe box
- · Moisture-wicking polyester, antimicrobial mesh lining
- Multi-density midsole with reinforced shank for torsional rigidity
- · Aggressive hard rubber outsole lug design for added traction
- · Breathable, open air mesh and leather upper
- · Soft padded collars



# V952W

Color: White/Pink Sizes: 4.5-11, 12, 13 Widths: M. W. XW Depth: 5/16"

Strap Walker •

Lace Walker •

Color: White/Periwinkle Sizes: 4.5-11. 12. 13 Widths: M, W, XW Depth: 5/16"

# Sierra Trail Runner



# V753W

Color: Grey/Purple Sizes: 4.5-11, 12, 13 Widths: M. W. XW Depth: 5/16"

# V752W

Color: Brown/Pink Sizes: 4.5-11, 12, 13 Widths: M. W. XW Depth: 5/16"



V-Last outsoles are lighter weight, yet designed with superior stability that increase torsional rigidity improving the ability to modify the mid-sole.

# **A-LAST**

# Neutral motion (A)

- 5/16" removable depth in two layers for fitting flexibility
- Firm heel counter for optimal rear foot control
- High, wide toe box
- · Moisture-wicking polyester, antimicrobial mesh lining
- · Lightweight, multi-density EVA midsole
- · Rubber outsole for traction & stability
- · Breathable, open air mesh and leather upper
- · Soft padded collars

# Natural Knits A



# A8000W

Color: Light Grey Sizes: 5-11, 12, 13 Widths: M. W. XW Depth: 5/16"

# A8100W

Color: Dark Grey Sizes: 5-11, 12, 13 Widths: M. W. XW Depth: 5/16"

# Breeze Knits A



# A7000W

Active

Collection

Color: Grey Sizes: 5-11, 12 Widths: M, W, XW Depth: 5/16"

# A7100W

Color: Navy Sizes: 5-11, 12 Widths: M. W. XW Depth: 5/16"

# A7200W

Color: Pink Sizes: 5-11, 12 Widths: M, W, XW Depth: 5/16"

# 



# Designed to limit stress at the areas of the foot most susceptible to pain. Ambulator® Biomechanical® footwear provides superior comfort and protection with unique features such as polyurethane soles and moisture-wicking polyester, antimicrobial mesh linings.

- 1/2" removable hidden depth in 2 layers
- · Firm heel counter for optimal rear foot stabilization

**BIOMECHANICAL** ®

- · High, wide toe box
- · Moisture-wicking polyester, antimicrobial mesh lining
- Plastazote<sup>™</sup> and EVA footbeds for fitting flexibility
- · Polyurethane midsole/outsole unit for stability & durability
- · Reinforced shank for midfoot support and torsional rigidity
- · Full grain leather upper
- · Soft padded collars



Color: White Sizes: 4.5-11, 12, 13 Widths: M, W, XW Depth: 1/2"

G8210W

# G8010W Color: Black Sizes: 4.5-11, 12, 13 Widths: M, W, XW Depth: 1/2"

Apex Foot Health & Wellness | 7

# Women's



# PETALS.

# The lightest fashionforward shoes ever made!

Soft, light and beautiful, our women's Petals footwear collection offers styles designed to provide maximum comfort and protection. With its incredibly lightweight structure and removable depth in two layers, these casual and dress styles are a perfect choice for women who need superior support and adjustability.

- 5/16" removable depth in two layers for fitting flexibility
- · Firm heel counter for optimal rear foot stabilization
- · Moisture wicking polyester, antimicrobial mesh lining
- · SATRA tested slip-resistant rubber outsole
- · Full grain leather and canvas uppers
- · Soft padded collars



Sydney P &

Sizes: 5-11, 12, 13 Widths: M, W, XW Depth: 5/16"

# Evelyn **P** &



A200W Color: Black

Sizes: 5-11, 12, 13 Widths: M. W. XW Depth: 5/16"

A205W Color: Black Croc Sizes: 5-11, 12, 13

Widths: M. W. XW Depth: 5/16"

A215W

Color: Dark Brown Sizes: 5-11, 12, 13 Widths: M. W. XW Depth: 5/16"

# Janice P 🏖



A300W

Color: Black Sizes: 5-11, 12, 13 Widths: M. W. XW Depth: 5/16"

A301W Color: Pewter Sizes: 5-11, 12, 13 Widths: M, W, XW

Depth: 5/16"

A302W Color: Bone Sizes: 5-11, 12, 13 Widths: M, W, XW Depth: 5/16"

# Emmy S P S Stretchable Footwear









# A720W

Color: Black Sizes: 5-11, 12, 13 Widths: M, W, XW Depth: 5/16"

# A723W

Color: Tan Sizes: 5-11, 12, 13 Widths: M W XW Depth: 5/16"

# A830W

Color: Black Sizes: 5-11, 12, 13 Widths: M, W, XW Depth: 5/16"

# A832W

Color: Taupe Sizes: 5-11, 12, 13 Widths: M, W, XW Depth: 5/16"

# 





# A500W

Color: Black Sizes: 5-11, 12, 13 Widths: M, W, XW Depth: 5/16"

# A501W

Color: Tan Sizes: 5-11, 12, 13 Widths: M, W, XW Depth: 5/16"

**Indicates shoe features** a slip-resistant sole

• Firm heel counters for stability & control

Apex slip-resistant

occasion. The slip-resistant soles made from injected EVA

New slip-resistant rubber outsole for traction & stability

footwear



8 | Apex Foot Health & Wellness



# A330W

Color: Black Sizes: 5-11, 12, 13 Widths: M, W, XW Depth: 5/16"

# A335W Color: Dark Brown Sizes: 5-11, 12, 13 Widths: M, W, XW

Depth: 5/16"

# A700W

Color: Black Sizes: 5-11, 12, 13 Widths: M, W, XW Depth: 5/16"

# A705W

Color: Dark Brown Sizes: 5-11, 12, 13 Widths: M W XW Depth: 5/16"

# Liv P 🏖 Leather





# A400W

Color: Black Sizes: 5-11, 12, 13 Widths: M. W. XW Depth: 5/16"

# A401W

Color: Navy Sizes: 5-11, 12, 13 Widths: M, W, XW

# A402W

Color: Pink Sizes: 5-11, 12, 13 Widths: M, W, XW Depth: 5/16"

# A403W

Color: White Sizes: 5-11, 12, 13 Widths: M, W, XW Depth: 5/16"

Miranda S P S

Depth: 5/16"



# A350W

Color: Black Sizes: 5-11, 12, 13 Widths: M, W, XW Depth: 5/16"





# A730W

Color: Black Sizes: 5-11, 12, 13 Widths: M, W, XW Depth: 5/16"

# Casual / Dress BIOMECHANICAL® Collection B

Designed by a team of doctors and pedorthists to provide superior comfort and protection for those with diabetes, arthritis or painful foot conditions

# **Cushioning**

Removable orthotics and polyurethane outsoles absorb shock forces and provide cushioning

# Depth

3 removable insoles provide a 1/2" of removable depth for maximum protection and fitting flexibility

# **Stability**

Hidden depth sole design with raised sidewalls and firm heel counters

# **Dual Polyurethane Midsole & Outsole Unit**

For stability & durability

# Customization

The added EVA insole allows you to easily customize the comfort and fit of the shoe by trimming the insole at the areas of pressure. The insole may also be fully removed for additional depth.

# **Protection**

High, wide toe boxes and soft, safe linings help protect the foot from injury

# Fit

Straight last design, with multiple removable insoles ensure a proper fit for all foot types

# Single Strap B



# Mary Jane **B**





# B3000W

Color: Black Sizes: 4.5-11, 12, 13 Widths: M, W, XW Depth: 1/2"

# B6000W

Color: Black Sizes: 4.5-11, 12, 13 Widths: M, W, XW Depth: 1/2"

10 | Apex Foot Health & Wellness Apex Foot Health & Wellness | 11

# **CONFORM**

Collection ©

Indicates Plastazote™ foam lining

- 1/2" removable depth in 2 layers EVA footbeds for fitting flexibility
- Firm heel counter for optimal rear foot stabilization
- High, wide toe boxes
- Removable Plastazote<sup>™</sup> Conform orthotic
- · Polyurethane midsole/outsole unit for stability & durability
- Plastazote foam lining molds to the foot for a customized fit
- Full-grain leather upper

Extend Orthotic Therapy by 30%

· Soft padded collars

# Double Strap © 🕾



# 1260W Color: Black

Sizes: 4.5-11, 12, 13 Widths: M, W, XW Depth: 1/2"

# 1264W

Color: Taupe Sizes: 4.5-11, 12, 13 Widths: M, W, XW Depth: 1/2"

# Classic Oxford Lace @ @



Color: Black Sizes: 4.5-11, 12, 13 Widths: M, W, XW Depth: 1/2"

Basis<sup>™</sup> Slip-On (§)



Color: Black Sizes: F: 5-15

M: 4-14 Widths: Stretchable Width Depth: 5/16" in 2 layers \*Not PDAC Verified

Unisex sizing

No additional widths

- Simple design and over-sized pull tabs allow for easy donning
- Slip-resistant sole
- · Removable foot bed
- Full toe box
- Heel counter
- Highly breathable
- Rear foot insole board for rear foot stability

# **STRETCH** Collection S

• Single hook & loop strap for maximum adjustability & easy on/off wear

• Seamless, stretchable uppers stretch to accommodate foot problems

· Soft fabric linings wick moisture away from the foot

• 1/2" removable depth to accommodate orthotics

- 3 removable layers for fitting flexibility
- · Recommended for diabetes, arthritis or swollen feet
- Machine washable (T2000 & T2400 only)

# Unisex

# 



# T2000

Color: Black Wide: 4.5-12, 13 X-Wide: 6-14, 15, 16 XX-Wide: 7-14, 15, 16

XXX-Wide: 7-14, 15, 16 Depth: 1/2"

# T2400

Color: Taupe Wide: 4.5-12, 13 X-Wide: 6-14, 15, 16 XX-Wide: 7-14, 15, 16 Depth: 1/2"

# Unisex

# 







# 1201

Color: Black Wide: 4.5/5-12.5, 13 X-Wide: 5.5/6-13.5, 14 Depth: 1/2" \*Not PDAC Verified

# Unisex

# 



# 

Unisex




Color: Black Wide: 4.5-11, 12, 13 X-Wide: 6-14 XX-Wide: 7-14 Depth: 1/2"

1200

# 1209

Color: Black Wide: 4.5/5-12.5/13 X-Wide: 5.5/6-13.5/14 XX-Wide: 5.5/6-14.5/15 Depth: 1/2"





# THE STATISTICS ARE **OVERWHELMING!**

Be a Part of the Solution!

Falls among our senior population is a littleknown secret in healthcare. Most people who are having balance problems believe that falling is just a part of getting older. They keep it secret from family, friends and doctors for fear of losing their independence. Then they have a really bad fall and break their hip...or worse.



One in three Americans aged 65 or older falls each year



Every 11 seconds, an older adult is treated in the emergency room for a fall



Every 19 minutes, an older adult dies from a fall



Falls are the leading cause of death from injury among Americans age 65 or older

# **ASK ABOUT OUR FALLS RISK MANAGEMENT** PROGRAM FOR YOUR PRACTICE

(You may qualify for a complimentary listing on myfallrisk.com)

# **BALANCE FOOTWEAR**

The Moore Balance Shoe (MBS) is the first-ever footwear scientifically designed to reduce one's risk of falling.

# Features of the **Moore Balance Shoe include:**

- 5/16" removable depth in two layers for fitting flexibility
- Firm, adjustable heel counter with hook and loop strap closure (AFO compatable)
- · Moisture-wicking polyester, antimicrobial mesh lining
- Extended tongue opening for easy AFO fit (AFO feature)
- · Stretchable, breathable forefoot material
- Textured footbed provides proprioceptive sensory feedback for polyneuropathy
- · Firm, supportive midsole
- · Slip-resistant rubber outsole
- Soft padded collars
- · Meets standards for coverage under Medicare's Diabetic Shoe Program







# 

Apex footwear is designed to prevent injuries and provide quick relief from pain and discomfort to help your patients lead a healthy and active lifestyle.



Provides cushioned comfort and prevents heel slippage

# Biomechanical Footbed

Contoured EVA insole provides support, cushioning and shock absorption

# **Triple Density** Sculpted Midsole

Designed to preserve balance between your body and ground forces

# Customization

The added EVA insole allows you to easily customize the comfort and fit of the shoe by trimming the insole at the areas of pressure. The insole may also be fully removed for additional depth.

**Molded External Heel Counter** 

For supported rearfoot control

# Men's ACTIVE

Apex Men's active footwear styles are constructed to offer midfoot and rearfoot stability, pressure relief to the calcaneus, and shock attenuation for the foot and musculoskeletal system. The multiple removable layers, soft linings and wide last design offer protection, fitting flexibility, and the accommodation of orthotics and shoe modifications. Often recommended for people with diabetes, arthritis or anyone seeking shoes for maximum comfort.

# X-LAST.

# Superior motion control

- · 5/16" removable depth in two layers for fitting flexibility
- Firm heel counter for optimal rearfoot control
- High, wide toe box
- Moisture-wicking polyester, antimicrobial mesh lining
- Multi-density midsole with reinforced shank for torsional rigidity
- Rubber outsole for traction & stability
- Breathable, open air mesh and leather upper
- Soft padded collars

# Double Strap Walker &



X920M

Color: Black Sizes: 6.5-13. 14. 15 Widths: M, W, XW Depth: 5/16"

X926M

Color: White Sizes: 6.5-13, 14, 15 Widths: M, W, XW Depth: 5/16"

# Lace Walkers

# 



# X801M

Color: Black Sizes: 6.5-13. 14. 15 Widths: M, W, XW Depth: 5/16"

# X821M

Color: White/Grey Sizes: 6.5-13, 14, 15 Widths: M. W. XW Depth: 5/16"

# X826M

Color: White Sizes: 6.5-13, 14, 15 Widths: M. W. XW Depth: 5/16"

# X903M

Color: Black Sizes: 6.5-13, 14, 15 Widths: M, W, XW Depth: 5/16"

# Boss Runners 🔊



# X520M\*

Color: Black Sizes: 6.5-13, 14, 15 Widths: M. W. XW Depth: 5/16"

# X521M

Color Blue Sizes: 6.5-13, 14, 15 Widths: M, W, XW Depth: 5/16"

# X522M\*

Color: White Sizes: 6.5-13, 14, 15 Widths: M, W, XW Depth: 5/16"

# Rhino Runner



# X532M\*

Color: Blue Sizes: 6.5-13.14.15 Widths: M, W, XW Depth: 5/16"

# Bungee Strap &



A6000M Color: Black Sizes: 7-13, 14, 15 Widths: M, W, XW

Depth: 5/16"

# V-LAST

# Added traction & stability **(1)**

- 5/16" removable depth in two layers for fitting flexibility
- Firm heel counter for optimal rearfoot control
- High, wide toe box
- · Moisture-wicking polyester, antimicrobial mesh lining
- · Multi-density midsole with reinforced shank for torsional rigidity
- · Aggressive hard rubber outsole lug design for added traction
- Breathable, open air mesh and leather upper
- Soft padded collars

Color. Grey/Blue Color: Brown Sizes: 6.5-13, 14, 15 Sizes: 6.5-13, 14, 15 Widths: M, W, XW Widths: M, W, XW Depth: 5/16"

Sierra Trail Runner

# 



# V551M

Color: Blue Sizes: 6.5-13, 14, 15 Widths: M, W, XW Depth: 5/16"

# Strap Walker •

V751M

Depth: 5/16"



V950M Color: Black Sizes: 6.5-13, 14, 15 Widths: M, W, XW

Depth: 5/16"

V952M Color: White Sizes: 6.5-13, 14, 15 Widths: M, W, XW Depth: 5/16"

# BIOMECHANICAL ®

# Collection

Designed to limit stress at the areas of the foot most susceptible to pain. Ambulator® Biomechanical® footwear provides superior comfort and protection with unique features such as polyurethane soles and

- Firm heel counter for optimal rear foot
- High, wide toe box
- Moisture-wicking polyester, antimicrobial
- Polyurethane midsole/outsole unit for stability
- Full grain leather upper
- Soft padded collars

# Double Strap Walker (B)



Color: Black Widths: M, W, XW **Depth:** 1/2"

Color: White Widths: M, W, XW **Depth:** 1/2"

**Color:** White **Depth:** 1/2"

Color: Black Widths: M, W, XW, XXW Widths: M, W, XW, XXW **Depth:** 1/2"

18 | Apex Foot Health & Wellness

# A-LAST Neutral motion (A)

- 5/16" removable depth in two layers for fitting flexibility
- · Firm heel counter for optimal rear foot control
- · High, wide toe box
- · Moisture-wicking polyester, antimicrobial mesh lining
- · Lightweight, multi-density EVA midsole
- Rubber outsole for traction & stability
- · Breathable, open air mesh and leather upper
- Soft padded collars



# M0008A

Color: Light Grey Sizes: 7-13, 14 Widths: M, W, XW Depth: 5/16"

Natural Knits A

# A8100M

Color: Dark Grey Sizes: 7-13, 14 Widths: M, W, XW Depth: 5/16"

# Bungee A Innovative bungee closure



A5000M Color: Black Sizes: 7-13, 14, 15 Widths: M, W, XW Depth: 5/16"

# Bolt Knits A

Innovative bungee closure



# A7000M

Color: Black Sizes: 7-13, 14, 15 Widths: M, W, XW Depth: 5/16"

# A7100M

Color: Navy Sizes: 7-13, 14, 15 Widths: M, W, XW Depth: 5/16"

# A7200M

Color: Lime Sizes: 7-13, 14, 15 Widths: M, W, XW Depth: 5/16"



# Men's CASUAL & DRESS

The Apex men's Casual/Dress collection offers the ultimate in comfort and function without compromising style. All shoes are built on anatomical lasts designed to provide a comfortable, healthy fit. The Lexington™ collection features an advanced performance insole for maximum comfort. The Ariya™ collection includes removable layers to accommodate orthotics for fitting flexibility.

# **ARIYA**<sup>TM</sup>

- 5/16" removable depth in two layers for fitting flexibility
- Firm heel counter for optimal rearfoot stabilization
- High, wide toe box
- Moisture-wicking polyester, antimicrobial mesh lining
- Polyurethane midsole/outsole unit for traction, stability
   & durability
- · Full-grain leather upper
- Soft padded collars

# Moc Toe Ariya 🗗



# Y900M

Color: Black Sizes: 6.5-13, 14, 15 Widths: M, W, XW Depth: 5/16"

# Y910M

Color: Brown Sizes: 6.5-13, 14, 15 Widths: M, W, XW Depth: 5/16"



# **LEXINGTON** •

# Collection

- 1/4" removable depth
- Firm heel counter for optimal rearfoot stabilization
- · Moisture-wicking polyester, antimicrobial mesh lining
- · Polyurethane midsole/outsole unit for traction, stability
- · Reinforced shank for midfoot support and torsional rigidity
- · Full-grain leather upper
- Soft padded collars



# Moc Toe Lexington Output Description Output Description Output Description Description



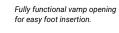
# LT900M

Color: Black Sizes: 7-13, 14 Widths: M. W. XW Depth: 1/4"

# LT910M

Color: Brown Sizes: 7-13, 14 Widths: M, W, XW Depth: 1/4"

# Classic Loafer Output Description:







# LT200M

Color: Black Sizes: 7-13, 14 Widths: M, W, XW Depth: 1/4"

# LT210M

Color: Brown Sizes: 7-13, 14 Widths: M, W, XW Depth: 1/4"

# Classic Cap Toe Output Description:



# LT600M

Color: Black Sizes: 7-13, 14 Widths: M, W, XW Depth: 1/4"

# LT610M

Color: Brown Sizes: 7-13, 14 Widths: M, W, XW Depth: 1/4"

# Men's BUUTS

# Hudson • Logan •



Chukka Boot - Lace Chelsea Boot - Side Zipper



# LT410M

Color: Brown Sizes: 7-13, 14 Widths: M, W, XW Depth: 1/4"

# LT460M

Color: Brown Sizes: 7-13, 14 Widths: M, W, XW Depth: 1/4"

# Hiking Boot &



Strap Boot 

B

Lace Boot 

B



# A4000M

Color: Black Sizes: 7-13, 14, 15 Widths: M, W, XW Depth: 5/16"

# A4100M

Color: Brown Sizes: 7-13, 14, 15 Widths: M, W, XW Depth: 5/16"

# B4200M

Color: Black Sizes: 6.5-13, 14, 15, 16 Widths: M, W, XW Depth: 1/2"

# B4500M

Color: Black Sizes: 6.5-13, 14, 15, 16 Widths: M, W, XW Depth: 1/2"

# **CONFORM** Collection ©

- 1/2" removable depth in 2 layers EVA footbeds for fitting flexibility
- · Firm heel counter for optimal rearfoot stabilization
- · High, wide toe boxes
- Removable Plastazote<sup>™</sup> Conform orthotic
- · Polyurethane midsole/outsole unit for stability & durability
- Plastazote<sup>™</sup> foam lining molds to the foot for a customized fit
- · Full-grain leather upper
- · Soft padded collars

# Indicates Plastazote™ foam lining

# Oxford Strap © 🚭



Depth: 1/2"

Color: Black Sizes: 6.5-13, 14, 15, 16 Widths: M, W, XW, XXW

1261M

Widths: M, W, XW Depth: 1/2"

Color. Brown Sizes: 6.5-13, 14, 15, 16

# Oxford Lace C



1270M

Color: Black Sizes: 6.5-13, 14, 15, 16 Widths: M, W, XW Depth: 1/2"

# Casual/Dress **BIOMECHANICAI**® Collection B

- 1/2" removable depth in 3 layers\*
- · Firm heel counter for optimal rear foot stabilization
- · Moisture-wicking polyester, antimicrobial mesh lining
- Plastazote<sup>™</sup> and EVA footbeds for fitting flexibility
- · Polyurethane midsole/outsole unit for stability & durability
- · Reinforced shank for midfoot support and torsional rigidity
- · Full grain leather upper
- Soft padded collars

# Classic Oxford B



B5000M

Color: Black Sizes: 6.5-13, 14, 15, 16 Widths: W, XW, XXW Depth: 1/2"





B3000M

Color: Black Sizes: 6.5-13, 14, 15, 16 Widths: M, W, XW, XXW Depth: 1/2"

Sizes: 6.5-13, 14, 15, 16 Widths: M, W, XW, Depth: 1/2"

# **STRETCH** Collection S

- · Single hook & loop strap for maximum adjustability & easy on/off wear
- · Seamless, stretchable uppers stretch to accommodate foot problems
- Soft fabric linings wick moisture away from the foot
- 1/2" removable depth to accommodate orthotics
- · 3 removable layers for fitting flexibility
- · Recommended for diabetes, arthritis or swollen feet

Machine washable (T2000 & T2400 only)



# Unisex

# Single Strap S



# T2000

1200

Color: Black

Depth: 1/2"

Med: 3.5-11, 12

Wide: 5-13. 14. 15. 16

X-Wide: 6-13, 14, 15, 16

Unisex

Color: Black Med: 3.5-11, 12 Wide: 5-13, 14, 15, 16 X-Wide: 6-13, 14, 15, 16 XX-Wide: 6-13, 14, 15, 16 Depth: 1/2"

Color: Taupe Med: 3.5-11, 12 Wide: 5-13, 14, 15, 16 X-Wide: 6-13, 14, 15, 16 Depth: 1/2"

# 



# 

Unisex



Color: Black Med: 3.5/4-11.5/12 Wide: 4.5/5-14.5/15 Depth: 1/2" \*Not PDAC Verified

# Unisex

# Triple Strap



Color: Black Med: 3.5/4-11.5/12 Wide: 4.5/5-15.5/16 X-Wide: 4.5/5-15.5/16 Depth: 1/2" \*Not PDAC Verified

24 | Apex Foot Health & Wellness

5LCTAX20 02192020





ICS Shoes

Voice: (877) 553-5544

Email: info@icsShoes.com Website: www.icsShoes.com













