APEK.

Foot Health and Wellness 2019 Winter/Spring Footwear Catalog

ohi



Apex Foot Health Industries is dedicated to designing and manufacturing the finest foot health products available on the market today. Our research and development team constantly explores and tests new ideas, technologies and materials to help improve the way people feel on their feet.

We are proud to present a comprehensive line of men's and women's footwear that provide superior comfort and protection in fashion-forward styles. The collection is ideal for those requiring fitting flexibility and offers state-of-the-art features and materials. Together with our Custom Diabetic Insert program, patients can benefit from maximum compliance and all-day protection.



Il styles except 1201, 1209 and SS100 meet PDAC A5500 requirements. To view Apex PDAC etters visit: www.apexfoot.com/pdac.





Women's Footwear4 -	25
Women's Active	5
Women's Boots	.14
Women's Casual	. 15
Women's Dress	. 20
Women's Stretch	. 24
Apex Fitting Tower	. 27
Women's & Men's Balance	. 29
Men's Footwear	53
Men's Active	. 32
Men's Boots	. 42
Men's Casual	. 45
Men's Dress	
Apex Copper Cloud Socks	. 50
/len's Stretch	. 51
pex Orthotics54 -	60
tting, Fabricating & Evaluating61 -	63
ex Night Splints	. 63

Please look for icons to identify shoe features, styles and lasts.

A - A-Last	P - Petals
Ar - Ariya	 Stretchabl
a - Balance	🛯 - Venture
- Biomechanical - Ambulator	V - Voyage
- Conform - Ambulator	🗴 - X-Last
- Lexington	

WOMEN'S FOOTWEAR

4 - Foot Health and Wellness

Apex Active footwear is designed to prevent injuries and provide quick, comfortable relief from pain and discomfort to help you lead a healthy and active lifestyle.

Padded Collar & Tongue

Provides cushioned comfort and prevents heel slippage

Biomechanical Footbed

Contoured EVA insole provides support, cushioning and shock absorption



Customization

The added EVA insole allows you to easily customize the comfort and fit of the shoe by trimming the insole at the areas of pressure. The insole may also be fully removed for additional depth.

Molded External Heel Counter

For supported rearfoot control

Triple Density Sculpted Midsole

Designed to preserve balance between your body and ground forces



Apex Running and Walking footwear styles are constructed with the most advanced technological features and represent the highest standards in performance and comfort. Innovative features are meticulously built into these extraordinary shoes to offer midfoot and rearfoot stability, pressure relief to the calcaneus, and shock attenuation for the foot and musculoskeletal system.

The multiple removable layers, soft linings and wide last design offer protection, fitting flexibility, and the accommodation of orthotics and shoe modifications. Often recommended for people with diabetes, arthritis or anyone seeking shoes for maximum comfort.

X X-Last

- X-Last for superior motion control
- 5/16" removable depth in 2 layers for fitting flexibility
- Composite shank for motion control & stability
- Slip-resistant rubber outsole for increased traction

V-Last

- More aggressive lug design for added traction
- Lighter weight & increased torsional rigidity
- Firmer EVA under arch for increased control
- 5/16" removable depth in 2 layers for fitting flexibility
- Multi-density midsole with supporting shank

All X-Last & V-Last styles have breathable, open air, moisture-wicking polyester, antimicrobial mesh linings

A A-Last

- A-Last for natural motion
- 5/16" removable depth
- Lightweigh
- EVA midsole

Please look for icons to identify shoe features, styles and lasts.



Boss Runner



X521W

Color: Periwinkle Sizes: 4.5-11, 12, 13 Widths: M, W, XW Depth: 5/16"

X527W

Color: Silver/Sea Blue Sizes: 4.5-11, 12, 13 Widths: M, W, XW Depth: 5/16"



X532W*

Color: Periwinkle Sizes: 4.5-11, 12, 13 Widths: M, W, XW Depth: 5/16"



V952W

Color: White/Pink Sizes: 4.5-11, 12, 13 Widths: M, W, XW Depth: 5/16"

V854W

Color: White/Periwinkle Sizes: 4.5-11, 12, 13 Widths: M, W, XW Depth: 5/16"

V753W

Color: Grey/Purple Sizes: 4.5-11, 12, 13 Widths: M, W, XW Depth: 5/16"

V752W

Color: Brown/Pink Sizes: 4.5-11, 12, 13 Widths: M, W, XW Depth: 5/16"

THE NATURAL The latest addition to the Apex FitLite Collection

• Simple • Sustainable • Exceptionally Comfortable •

Stylish and breathable wool blend upper (minimizes odor & regulates temperature)

Natural Knits

W0008A

Color: Light Grey **Sizes:** 5-11, 12 **Widths:** M, W, XW **Depth:** 5/16"

A8100W

Color: Dark Grey Sizes: 5-11, 12 Widths: M, W, XW Depth: 5/16"

Breeze Knits

WOMEN'S FITLITE KNITS Collection

Benefits & Features:

- Our FitLite active footwear is constructed for superior fit & function
- EVA Midsole

- Rubber outsole for traction & stability
- Padded tongue & collar
- Bungee laces
 (traditional laces also included)

A7000W

Color: Grey Sizes: 5-11, 12 Widths: M, W, XW Depth: 5/16"

A7100W

Color: Navy Sizes: 5-11, 12 Widths: M, W, XW Depth: 5/16"

A7200W

Color: Pink Sizes: 5-11, 12 Widths: M, W, XW Depth: 5/16"

Double Strap Walker



G8210W

Color: White Sizes: 4.5-11, 12, 13 Widths: M, W, XW Depth: 1/2"

G8010W

Color: Black Sizes: 4.5-11, 12, 13 Widths: M, W, XW Depth: 1/2"



Biomechanical Collection[®] B

Designed to limit stress at the areas of the foot most susceptible to pain. Ambulator[®] Biomechanical[®] footwear provides unsurpassed comfort and protection with unique features such as SmartGrip[™] polyurethane soles, state-of-the art removable comfort orthotics and soft breathable, open air, moisture-wicking polyester, antimicrobial mesh linings. Recently updated with eye-catching styles, Ambulator Biomechanical footwear is often recommended for those with diabetes, arthritis or for those seeking a shoe that provides maximum comfort, stability and added protection. • 1⁄2" removable hidden depth in 3 layers

- Genuine leather uppers
- EVA footbed
- SmartGrip[™] polyurethane soles for safety & stability
- Soft fabric linings to wick moisture

*More Biomechanical Ambulator[®] styles featured on page 18-20



APEX SLIP-RESISTANT FOOTWEAR

For people who want therapeutic support, unsurpassed comfort and protection

Beautifully styled, the collection includes fashionable designs for every occasion. The slip-resistant soles made from injected EVA ensure the shoes deliver the necessary safety and protection your patients require without the added weight.

- Firm heel counters for stability & control
- New slip-resistant rubber outsole for traction & stability

Apex slip-resistant shoe styles:

- Women's Petals
- Men's Venture



Indicates shoe features a slip-resistant sole

WOMEN'S **BOOTS**

INTRODUCING PAIGE: CASUAL, COMFORTABLE, CHIC...

From the office to the outdoors, your wardrobe is incomplete without our classic Apex desert boot.

Timelessly fashionable, this durable, full-grain suede lace-up ankle boot is available in black and tan. Simple and elegant, the iconic style can be recognized internationally and worn with versatile appeal for many occasions, and during most any season.

Designed to provide superior comfort, support and protection. All Apex footwear products are manufactured using the highest quality materials and feature state-of-the-art functionality that ensures optimal fit, plus enduring foot health. A500W Color: Black Sizes: 5-11, 12, 13 Widths: M, W, XW

A501W Color: Tan Sizes: 5-11, 12, 13 Widths: M, W, XW

FEATURES:

 Reinforced heel counter for supported rearfoot control

3

5

(7)

(6)

- 2 Includes supportive, comfortable insoles
- 3 Rich, smooth, supple leather/suede uppers
- 5/16" removable depth in two layers
- Breathable, open air, moisture-wicking polyester, antimicrobial mesh lining
- Slip resistant, rubber outsole for superior traction and stability

Roomy, protective toe box

WOMEN'S CASUAL & DRESS

Indicates shoe features a slip-resistant sole.

The lightest fashion-forward shoes ever made!

Soft, light and beautiful, our women's footwear collection offers styles designed to provide maximum comfort and protection. With its incredibly lightweight structure and removable double depth in two layers, casual and dress are a perfect choice for women who need superior support and adjustability.

P Petals

- 5/16" removable depth in 2 layers
- Full grain leather uppers
- Roomy toe box design
- · Firm heel counters for stability & control
- Slip-resistant rubber outsole for traction & stability
- Breathable, open air, moisture-wicking polyester, antimicrobial mesh lining

SATRA and Mark II slip resistant standards for dry, wet and oily surfaces!

Sydney P 🕙



A2200W Color: Camel Sizes: 5-11, 12, 13 Widths: M, W, XW Depth: 5/16" WOMEN'S CASUAL







A720W

Color: Black Sizes: 5-11, 12, 13 Widths: M, W, XW Depth: 5/16"

A723W

Color: Tan **Sizes:** 5-11, 12, 13 **Widths:** M, W, XW **Depth:** 5/16"

A830W

Color: Black Sizes: 5-11, 12, 13 Widths: M, W, XW Depth: 5/16"

A832W

Color: Taupe Sizes: 5-11, 12, 13 Widths: M, W, XW Depth: 5/16" WOMEN'S CASUAL

Ellen

Canvas

P

4

1

INTRODUCING Classics Reimagined

A400W	A403W
Color: Black	Color: White
Sizes: 5-11, 12, 13	Sizes: 5-11, 12, 13
Widths: M, W, XW	Widths: M, W, XW
Depth: 5/16"	Depth: 5/16"

Liv Leather

P 4

A401W

A402W

3

Ellen

Canvas

4

Ellen

Canvas

P 😚

Color: Pink Color: Navy Sizes: 5-11, 12, 13 Sizes: 5-11, 12, 13 Widths: M, W, XW Widths: M, W, XW Depth: 5/16" Depth: 5/16"

6 **Features:** 1 Padded top line and tongue Matching lace color 2 3 Seamless forefoot interior 4 Rubber outsole for traction and stability 5 6 7

6

WOMEN'S CASUAL

Conform Collection

- Plastazote® foam lining molds to the foot for a customized fit
- SmartGrip[™] polyurethane soles for safety & stability
- Removable conform orthotic with Plastazote®
- 1⁄2" removable hidden depth in 2 layers
- High, wide toe boxes



Classic Oxford Lace





 1264W
 1260W

 Color: Taupe
 Color: Black

 Sizes: 4.5-11, 12, 13
 Sizes: 4.5-11, 12, 13

 Widths: M, W, XW
 Widths: M, W, XW

 Depth: 1/2"
 Depth: 1/2"

1270W

Color: Black Sizes: 4.5-11, 12, 13 Widths: M, W, XW Depth: 1/2"

Biomechanical Footwear

Designed by a team of doctors and pedorthists to provide superior comfort and protection for those with diabetes, arthritis or painful foot conditions.

Cushioning

Removable orthotics and polyurethane outsoles absorb shock forces and provide cushioning.

Depth

Multiple removable insoles provide a 1/2" of removable depth for maximum protection and fitting flexibility.

Stability

Hidden depth sole design with raised sidewalls and firm heel counters.

SmartGrip™

Polyurethane sole for safety and stability.

Customization

The added EVA insole allows you to easily customize the comfort and fit of the shoe by trimming the insole at the areas of pressure. The insole may also be fully removed for additional depth.

Protection

High, wide toe boxes and soft, safe linings help protect the foot from injury.

Fit

Straight last design, with multiple removable insoles ensure a proper fit for all foot types.



WOMEN'S DRESS

Mary Jane B



B3000W

Color: Black Sizes: 4.5-11, 12, 13 Widths: M, W, XW Depth: 1/2"

B6000W

Color: Black Sizes: 4.5-11, 12, 13 Widths: M, W, XW Depth: 1/2"





A330W

Color: Black Sizes: 5-11, 12, 13 Widths: M, W, XW Depth: 5/16"

A335W

Color: Dark Brown Sizes: 5-11, 12, 13 Widths: M, W, XW Depth: 5/16"

A700W

Color: Black Sizes: 5-11, 12, 13 Widths: M, W, XW Depth: 5/16"

A705W

Color: Dark Brown Sizes: 5-11, 12, 13 Widths: M, W, XW Depth: 5/16"



Evelyn P 😚

A200W

Color: Black Sizes: 5-11, 12, 13 Widths: M, W, XW Depth: 5/16"

A205W

Color: Black Croc Sizes: 5-11, 12, 13 Widths: M, W, XW Depth: 5/16"

A215W

Color: Dark Brown Sizes: 5-11, 12, 13 Widths: M, W, XW Depth: 5/16"



WOMEN'S STRETCH

Stretchables Collection S

- Hook & loop straps for maximum adjustability & easy on/off wear
- Seamless, stretchable uppers stretch to accommodate foot problems
- Soft fabric linings wick moisture away from the foot

Ambulator Styles (Page 25)

- ½" removable depth to accommodate orthotic
- 3 removable layers for fitting flexibility
- Recommended for diabetic, arthritic or swollen feet
- Machine washable (T2000, and T2400 only)





A350W

Color: Black Sizes: 5-11, 12, 13 Widths: M, W, XW Depth: 5/16"





A730W

Color: Black Sizes: 5-11, 12, 13 Widths: M, W, XW Depth: 5/16" WOMEN'S STRETCH

AMBULATOR STYLES

Unisex

s 🚱





1201	1200
Color: Black	Color: Bla
Wide: 4.5/5-12.5, 13	Wide: 4.5
X-Wide: 5.5/5-13.5, 14	X-Wide:
Depth: 1/2"	XX-Wide:
	Denth: 1/

lack 5-11, 12, 13 6-14 : 7-14 Depth: 1/2"

1209

Color: Black Wide: 4.5/5-12.5/13 **X-Wide:** 5.5/6-13.5/14 **XX-Wide:** 5.5/6-14.5/15 **Depth:** 1/2"

T2000

Color: Black Wide: 4.5-12, 13 X-Wide: 6-14, 15, 16 **XX-Wide:** 7-14, 15, 16 **XXX-Wide:** 7-14, 15, 16 Depth: 1/2"

T2400

Color: Taupe Wide: 4.5-12, 13 **X-Wide:** 6-14, 15, 16 XX-Wide: 7-14, 15, 16 Depth: 1/2"

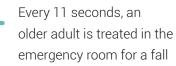


YOU DON'T HAVE TO FALL!

Falls among our senior population is a little-known secret in healthcare. Most people who are having balance problems believe that falling is just a part of getting older. They keep it secret from family, friends and doctors for fear of losing their independence. Then they have a really bad fall and break their hip...or worse.



One in three Americans aged 65 or older falls each year





Every 19 minutes, an older adult dies from a fall



Falls are the leading cause of death from injury among Americans age 65 or older

ARE YOU AT RISK FOR FALLING?

Ask your doctor about the **MOORE BALANCE BRACE**[™] and request a fall-risk assessment today!

Visit www.myfallrisk.com to locate a practitioner near you with experience in fall-risk prevention.

BALANCE FOOTWEAR

The Moore Balance Shoe (MBS) is the first-ever footwear scientifically designed to reduce one's risk of falling*.

Features of the Moore Balance Shoe include:

- 1. Heel Counter Loop for easy donning
- 2. Firm, adjustable heel counter with convenient Velcro® strap closure (AFO feature)
- 3. High, padded heel collar for comfort and added support
- 4. Extended tongue opening for easy AFO fit (AFO feature)
- 5. Combination Lycra®/ washable synthetic leather upper is lightweight and accommodating
- 6. Textured insole provides proprioceptive sensory feedback for polyneuropathy
- 7. Extra depth with removable spacer for fitting customization
- 8. Firm, supportive midsole
- 9. Low-profile heel for maximum postural stability
- · Increased toe spring and smooth outer sole for trip avoidance
- Slip-resistant sole
- · Meets standards for coverage under Medicare's Diabetic Shoe Program





A3200M Ba Men's Sizes: 7-13, 14, 15 Widths: M, W, XW



A3200W Ba Sizes: 5-11, 12 Widths: M, W, XW

^{*} References available at www.apexfoot.com/mbs/references

MEN'S FOOTWEAR

Apex footwear is designed to prevent injuries and provide quick relief from pain and discomfort to help you lead a healthy and active lifestyle.

Padded Collar & Tongue

Provides cushioned comfort and prevents heel slippage

Biomechanical Footbed

Contoured EVA insole provides support, cushioning and shock absorption



Customization

The added EVA insole allows you to easily customize the comfort and fit of the shoe by trimming the insole at the areas of pressure. The insole may also be fully removed for additional depth.

Molded External Heel Counter

For supported rearfoot control

Multi-Density Midsole

Strategically placed firm EVA under medial arch for additional support

MEN'S ACTIVE

Apex Running and Walking footwear are constructed with the most advanced technological features and represent the highest standards in performance and comfort. Innovative features are meticulously built into these extraordinary shoes to offer midfoot and rearfoot stability, pressure relief to the calcaneus, and shock attenuation for the foot and musculoskeletal system.

The multiple removable layers, soft linings and wide last design offer protection, fitting flexibility, and the accommodation of orthotics and shoe modifications. Often recommended for people with diabetes, arthritis or anyone seeking shoes for maximum comfort.

X X-Last

- X-Last for superior motion control
- 5/16" removable depth in 2 layers for fitting flexibility
- Composite shank for motion control & stability
- Slip-resistant rubber outsole for increased traction

V-Last

- More aggressive lug design for added traction
- Lighter weight & increased torsional rigidity
- Firmer EVA under arch for increased control
- 5/16" removable depth in 2 layers for fitting flexibility
- Multi-density midsole with supporting shank

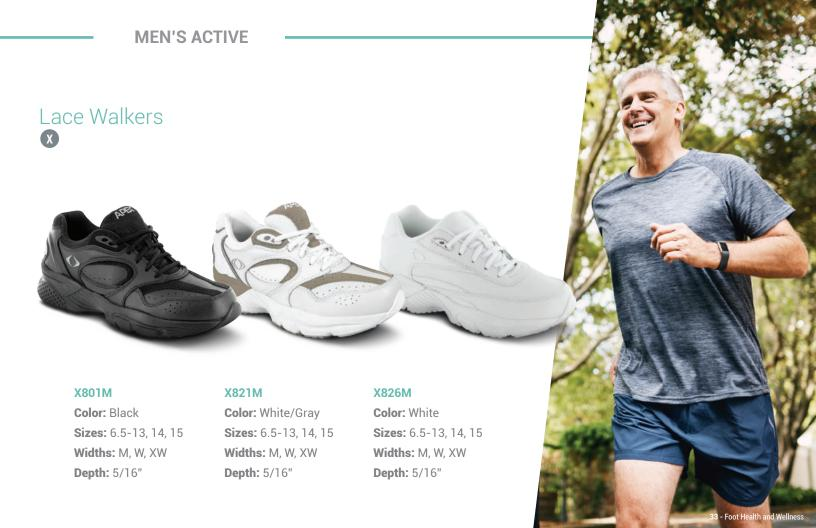
Please look for icons to identify shoe features, styles and lasts.

A A-Last

A-Last for natural motion

• 5/16" removable depth

All **X-Last** & **V-Last** styles have breathable, open air, moisture-wicking polyester, antimicrobial mesh linings





Triple Strap Walker Double Strap Walker

X903M

Color: Black Sizes: 6.5-13, 14, 15 Widths: M, W, XW Depth: 5/16"

X920M

Color: Black Sizes: 6.5-13, 14, 15 Widths: M, W, XW Depth: 5/16"

X926M

Color: White Sizes: 6.5-13, 14, 15 Widths: M, W, XW Depth: 5/16"



X520M*	X521M
Color: Black	Color: Blue
Sizes: 6.5-13, 14, 15	Sizes: 6.5-13, 14, 15
Widths: M, W, XW	Widths: M, W, XW
Depth: 5/16"	Depth: 5/16"

X522M*

Color: White 5 Sizes: 6.5-13, 14, 15 Widths: M, W, XW Depth: 5/16"

X532M*

Color: Blue Sizes: 6.5-13, 14, 15 Widths: M, W, XW Depth: 5/16"

Bungee



BUNGEE STYLES

- Innovative bungee closure
- Synthetic upper
- Mesh accents for breathability
- 5/16" removable depth in 2 layers
- Rubber outsole for traction & stability
- EVA midsole

A5000M

Color: Black Sizes: 7-13, 14, 15 Widths: M, W, XW Depth: 5/16"

A6000M

Color: Black Sizes: 7-13, 14, 15 Widths: M, W, XW Depth: 5/16"





BOLT KNITS

A7000M

Bolt Knits

A

Color: Black Sizes: 7-13, 14, 15 Widths: M, W, XW Depth: 5/16"

INTRODUCING **THE NATURAL** The latest addition to the Apex FitLite Collection

Simple • Sustainable • Exceptionally Comfortable •

Stylish and breathable wool blend upper (minimizes odor & regulates temperature)

MEN'S ACTIVE

Natural Knits

A8000M

Color: Light Grey **Sizes:** 7-13, 14, 15 **Widths:** M, W, XW **Depth:** 5/16" A8100M

Color: Dark Grey **Sizes:** 7-13, 14, 15 **Widths:** M, W, XW **Depth:** 5/16"



Lace Walker


Double Strap Walker



G7000M	G7200M	G8210M	G8010
Color: Black	Color: White	Color: White	Color:
Sizes: 6.5-13, 14, 15, 16	Sizes: 6.5-13, 14, 15, 16	Sizes: 6.5-13, 14, 15, 16	Sizes:
Widths: M, W, XW	Widths: M, W, XW	Widths: M, W, XW, XXW	Widths
Depth: 1/2"	Depth: 1/2"	Depth: 1/2"	Depth:

8010M

Color: Black Sizes: 6.5-13, 14, 15, 16 Widths: M, W, XW, XXW Depth: 1/2"



Color: Blue Sizes: 6.5-13, 14, 15 Widths: M, W, XW Depth: 5/16"

Color: Brown Sizes: 6.5-13, 14, 15 Widths: M, W, XW Depth: 5/16"

Color: Grey/Blue Sizes: 6.5-13, 14, 15 Widths: M, W, XW Depth: 5/16"

MEN'S ACTIVE

Lace Walker V



V854M

Color: White/Blue Sizes: 6.5-13, 14, 15 Widths: M, W, XW Depth: 5/16"

Strap Walker V



V950M	V952M
Color: Black	Color: White
Sizes: 6.5-13, 14, 15	Sizes: 6.5-13, 14, 15
Widths: M, W, XW	Widths: M, W, XW
Depth: 5/16"	Depth: 5/16"

52M

THE APEX CHUKKA BOOT...

About Hudson:

Quality, comfort and style blend effortlessly in this latest addition to the Apex men's Lexington collection. Designed for both work and play, the Apex Chukka Boot is equally at home in a casual or dress setting. Supremely fashionable and a great choice for any man of distinction, this handsome Chukka is built to the exact standards that have made Apex footwear the therapeutic brand of choice for millions.

Model: LT410M Chukka Sizes: 7-13, 14 Widths: Medium (C/D) Wide (E/2E) X-Wide (3E/4E) Depth: 1/4"

Features:

- Luxurious full-grain, oil-tanned leather upper
- Breathable, open air, moisture-wicking polyester, antimicrobial mesh lining
- An advanced EVA performance insole for maximum comfort
- 1/4" removable depth for perfect fit and to accommodate orthotic inserts
- 4" high
- Polyurethane lug outsole for cushioning, traction, and stability
- Meets Medicare PDAC specifications



Hudson A Classic Done Right.





A4000M

Color: Black Sizes: 7-13, 14, 15 Widths: M, W, XW Depth: 5/16"

A4100M

Color: Brown Sizes: 7-13, 14, 15 Widths: M, W, XW Depth: 5/16"

B4200M

Color: Black Sizes: 6.5-13, 14, 15, 16 Widths: M, W, XW Depth: 1/2"

B4500M

Color: Black Sizes: 6.5-13, 14, 15, 16 Widths: M, W, XW Depth: 1/2"

MEN'S CASUAL & DRESS

The Apex men's Casual/Dress collection offers the ultimate in comfort and function without compromising on style. All shoes are built on anatomical lasts designed to provide a comfortable, healthy fit for your feet. Each pair is meticulously crafted with the highest quality material technologies. Features include: soft, full-grain leathers, moisture-transferring linings, and lightweight polyurethanes.

The Lexington[™] collection features an advanced EVA performance insole for maximum comfort. The Ariya[™] collection includes removable layers to accommodate orthotics and for fitting flexibility.

Lexington[™] **L**

- Removable EVA insole
- 1/4"" removable depth
- Breathable, open air, moisture-wicking polyester, antimiarabial maph lining
- Firm heel counters & soft padded collars
- Polyurethane outsole for cushioning, traction & stability
- Luxurious, full-grain leather uppers

Indicates shoe features a slip-resistant sole.

Ariya[™] Ar

- Luxurious, full-grain leather uppers
- Polyurethane outsoles for traction & stability
- Firm heel counters & soft padded collars
- Breathable, open air, moisture-wicking polyester,
- antimicrobial mesh linin
 5/16" removable depth in 2 layers
 - Please look for icons to identify shoe features, styles and lasts.

Venture Ve

- Full-grain leather uppers
- Breathable, open air, moisture-wicking polyester, antimicrobial mesh lining
- Padded tongue & collar
- 5/16" removable depth in 2 layers
 - Slip-resistant rubber outsole for traction & stability

Conform Ders Collection C

- High, wide toe boxes
- Genuine leather uppers
- Plastazote® foam lining molds to the foot for a customized fit
- SmartGrip[™] polyurethane soles for safety & stability
- ½" removable hidden depth in 2 layers
- Removable conform orthotics with Plastazote®

MEN'S CASUAL











B5000M

Color: Black Sizes: 6.5-13, 14, 15, 16 Widths: W, XW, XXW Depth: 1/2"

1260M

Color: Black Sizes: 6.5-13, 14, 15, 16 Widths: M, W, XW, XXW Depth: 1/2"

1261M

Color: Brown Sizes: 6.5-13, 14, 15, 16 Widths: M, W, XW Depth: 1/2"

1270M

Color: Black Sizes: 6.5-13, 14, 15, 16 Widths: M, W, XW Depth: 1/2"



MEN'S DRESS

Moc Toe Ariya

Moc Toe Lexington



N	0	^	\mathbf{a}	•	
• •	u			n.	л
	-	v	v	11	

Color: Black Sizes: 6.5-13, 14, 15 Widths: M, W, XW Depth: 5/16" Y910M

Color: Brown Sizes: 6.5-13, 14, 15 Widths: M, W, XW Depth: 5/16"

LT900M

Color: Black **Sizes:** 7-13, 14 **Widths:** M, W, XW **Depth:** 1/4" LT910M

Color: Brown Sizes: 7-13, 14 Widths: M, W, XW Depth: 1/4"



MEN'S DRESS

Classic Oxford

Biomechanical Collection **B**

- EVA footbed
- Genuine leather uppers
- SmartGrip[™] polyurethane soles for safety & stability
- · Open-weave polyester linings for maximum comfort & breathability
- 1/2" removable hidden depth in 3 layers
- · Breathable, open air, moisture-wicking polyester, antimicrobial mesh linings

B3000M

Color: Black Sizes: 6.5-13, 14, 15, 16 Widths: M, W, XW, XXW Depth: 1/2"

B3100M

Color: Brown Sizes: 6.5-13, 14, 15, 16 Widths: M, W, XW, Depth: 1/2"

MEN'S DRESS

Classic Loafer



Fully functional vamp opening for easy foot insertion.

Classic Cap Toe



LT200M

Color: Black **Sizes:** 7-13, 14 **Widths:** M, W, XW **Depth:** 1/4"

LT210M

Color: Brown Sizes: 7-13, 14 Widths: M, W, XW Depth: 1/4"

LT600M

Color: Black **Sizes:** 7-13, 14 **Widths:** M, W, XW **Depth:** 1/4"

LT610M

Color: Brown Sizes: 7-13, 14 Widths: M, W, XW Depth: 1/4"

MEN'S STRETCH



Podiatrists recommend Apex Stretchable Footwear because of the added layers of protection, cushioned footbeds, built-in padding, expandable comfort and flexibility for people who have problematic feet and conditions such as: diabetes, bunions, deformities, hammertoes, edema (foot swelling) and severe foot pain. Apex offers a series of styles and selections.

- Hook & loop straps for maximum adjustability and easy on/off wear
- Seamless, stretchable uppers stretch to accommodate foot problems
- Soft fabric linings wick moisture away from the foot

Ambulator Styles (Page 52 & 53)

- ½" removable depth to accommodate orthotics
- 3 removable layers for fitting flexibility
- Recommended for diabetic, arthritic or swollen feet
- Machine washable (SS100, T2000, and T2400 only)

MEN'S STRETCH

AMBULATOR STYLES





1200

Color: Black Med: 3.5 - 11, 12 Wide: 5 - 13, 14, 15, 16 X-Wide: 6 - 13, 14, 15, 16 Depth: 1/2"

Unisex Single Strap



1201

Color: Black **Med:** 3½/4 - 11½/12 **Wide:** 4½/5 - 14½/15 **Depth:** 1/2"





1209

Color: Black Med: 3½/4 - 11½/12 Wide: 4½/5 - 15½/16 X-Wide: 4½/5 - 15½/16 Depth: 1/2"

MEN'S STRETCH

Unisex Single Strap



T2000

Color: Black Med: 3½ - 11,12 Wide: 5 - 13,14,15,16 X-Wide: 6 - 13,14,15,16 XX-Wide: 6-13, 14,15,16 Depth: 1/2"

T2400

Color: Taupe Med: 3½ - 11,12 Wide: 5 - 13,14,15,16 X-Wide: 6 - 13,14,15,16 Depth: 1/2"

53 - Foot Health and We





ICS Shoes Voice: (877) 553-5544 Email: info@icsshoes.com Website: www.icsShoes.com

The OHI Family of Brands







PedAlign



